



Building and Home Automation Application Guide






About this guide

This guide provides an overview of the Littelfuse technologies used in various building and home automation applications. It is designed to help you quickly find circuit protection, power control, and sensing solutions appropriate to your application.

Торіс
Smart Lock
Door and Window Sensing
Garage Door
Video Doorbell
Outdoor Security Camera
Wireless Security Camera
USB Outlet
GFCI/AFCI Receptacle
Intelligent Outlet
Electronic Dimmer
Electric Meter
Gas and Water Meter
Fire and Smoke Alarm
Smart Thermostat
HVAC – Control Unit and Drive System
Elevator/Escalator Drive System
Elevator Cabin Solutions
Intelligent Appliances

Specifications, descriptions, and illustrative material in this literature are as accurate as known at the time of publication but are subject to changes without notice. Visit littelfuse.com for more information.

Page
<u>2</u>
<u>3</u>
<u>4</u>
<u>5</u>
<u>6</u>
<u>7</u>
<u>8</u>
<u>9</u>
<u>10</u>
<u>11</u>
<u>12</u>
<u>13</u>
<u>14</u>
<u>15</u>
<u>16 – 17</u>
<u>18</u>
<u>19</u>
<u>20</u>



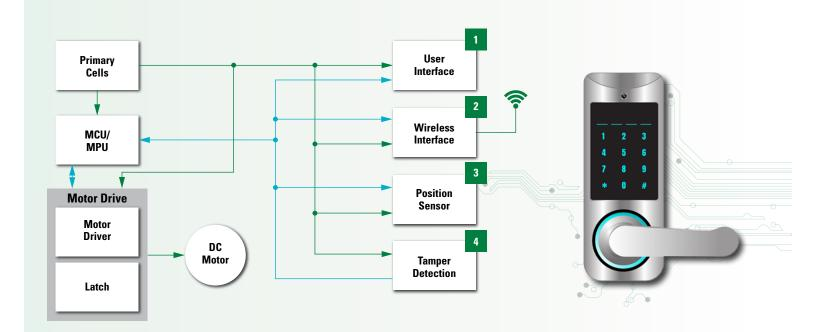


Smart Lock

A smart lock on a door is more than a simple lock; it is a system that includes a user interface, position sensors, battery, processor, and DC motor that moves the latch. Smart locks use a wireless interface, allowing local control through a smartphone and remote control via a PC connected to a communications network.



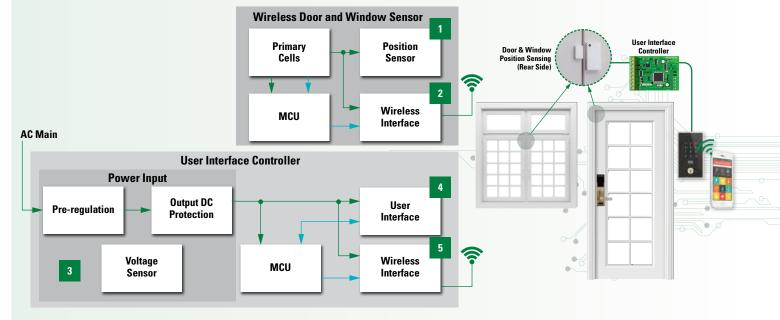
In an access control system, windows and doors are wirelessly networked to a central control panel. Position sensors on the doors and windows communicate their status to the control panel, and user input on the panel is able to control door latches via small DC motors and associated processors. Batteries and antennas complete the system.



Power -Signal –

Technology Function in Application **Product Series** Features Low dynamic resistance; Protects touchscreen ICs from user-induced <u>SP1012</u> TVS Diode Array five-channel protection in a small 0402 footprint; ESD events maintains high signal integrity Ultra-low capacitance; <u>PGB10603</u> PGB10402 Protects the Wi-Fi chipset from user-induced Polymer ESD Suppressor compact form factor; low leakage current; ESD events fast response time Proximity detection of the door to verify full Reed Switch and MDSM-4 Hermetically sealed; Magnetic Actuator closure before engaging deadbolt MDSR-10, H-36 magnetically operated contacts Hermetically sealed; 4 Reed Switch Alerts user if someone is tampering with the lock <u>59166</u> magnetically operated contacts

2



Power —— Signal ———

	Technology	Function in Application	Product Series	Features
1	Reed Switch and Magnetic Actuator	Open/closed proximity detection of the window or door	<u>MDSM-4</u> MDSR-10, <u>H-36</u>	Hermetically sealed; magnetically operated contacts
2	Polymer ESD Suppressor	Protects the Wi-Fi chipset from user-induced ESD events	PGB10603 PGB10402	Ultra-low capacitance; compact form factor; low leakage current; fast response time
	Fuse	Protects equipment and personnel from overcurrent faults	<u>215</u> <u>875</u> <u>877</u>	Compliant with UL/IEC standards; low internal resistance; shock safe; vibration resistant
3	MOV	Protects the power unit from lightning and other voltage transients on the AC line	<u>LA</u> <u>C-III</u>	Can meet wide-set surge withstanding specifications: 40 – 530 J (2 mS)
	TVS Diode	Protects sensitive electronic components from voltage transients	<u>SMCJ</u>	1500 W peak pulse capability; low, dynamic resistance; 0402 footprint
4	TVS Diode Array	Protects touchscreen ICs from user-induced ESD events	<u>SP1012</u> <u>SP1003</u>	Ultra-low capacitance; compact form factor; low leakage current
5	Polymer ESD Suppressor	Protects the Wi-Fi chipset from user-induced ESD events	PGB10603 PGB10402	Ultra-low capacitance; compact form factor; low leakage current; fast response time

Door and Window Sensing



Automatic Garage Door

Automatic garage doors can be monitored by wireless security camera systems, allowing users to remotely control the door and observe the space through the camera's feed. Door position sensing technologies ensure that the door is fully opened or closed to help prevent theft or injury.



Power -

5

Signal —

Technology

Fuse

Solid State Relay

TVS Diode

Fuse

TVS Diode

MLV

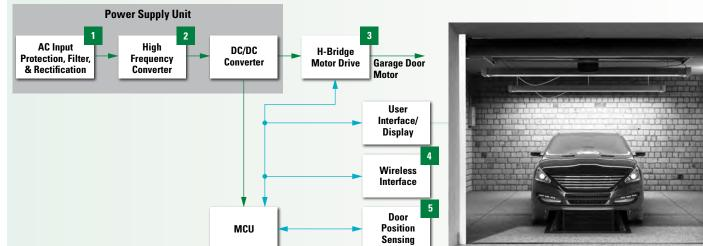
TVS Diode Array

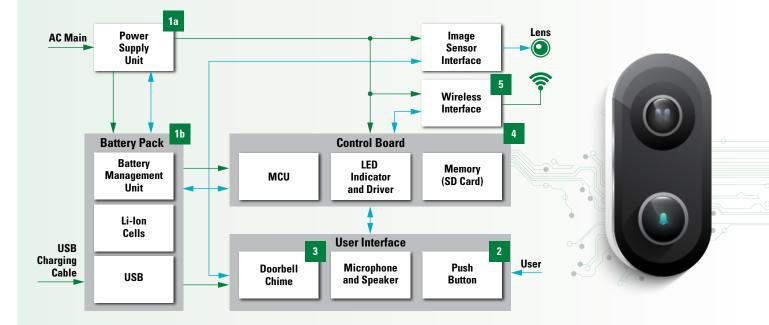
Solid State Relay

TVS Diode Array

Polymer ESD Suppressor

Video Doorbell





Power — Signal –

	Technology	Function in Application	Product Series	Features
	Fuse	Protects power stage from overcurrent events	<u>835</u> 215	Third-party compliance (UL/IEC); low internal resistance; shock safe; vibration resistant
	MOV	Protects power supply from line voltage surges and meets regulatory requirements	UltraMOV TMOV	High peak surge current rating up to 10 kA; high operating temperature range up to 125° C
2	MOSFET	Turns power supply units on and off	X2 Class	Low Rds _(on) , dv/dt ruggedness
	Hall Effect Sensor	Position and speed sensing of the motor	<u>55140</u> 55100	Magnetically operated position sensing; built-in temperature compensation; high switching speed up to 10 kHz
3	NTC	Temperature sensing of the door motor	<u>USUR1000</u> <u>SM</u>	UL Recognized with ring lug mounting; SM NTCs is in hermetically sealed MELF package suitable for operation up to 220° C
4	TVS Diode Array *	Protects wireless chipsets from ESD induced by user	<u>SP3213</u>	Space efficient, 0201 form factor; third-party compliance; low capacitance
5	Reed Switch	Proximity detection of the door to verify if fully open/closed	<u>59166</u> MDSM-4, MDSM-10	Hermetically sealed; magnetically operated contacts

* This is recommended for compact designs where clearance between the antenna and the casing is < 2 mm

©2020 Littelfuse, Inc.

www.anglia-live.com

Depending on the model, some smart doorbells are battery powered and rechargeable through USBs, some include local memory for video storage, and some have microphones and speakers. All smart doorbells share basic functions: power input or battery pack, image sensor, control board, user interface, and wireless interface.

Function in Application	Product Series	Features
Protects the power stage from overcurrent events	<u>443</u> <u>449</u>	Surface mountable; wide range of current ratings, time lag
Optically isolated switch	<u>PLB190</u>	5000V _{RMS} input/output isolation; no EMI/RFI generation arc-free with no snubbing circuits
Protects sensitive electronic components from voltage transients	4.0SMDJ24A	4000 W peak pulse capability; compatible with the lead-free solder reflow temperature profile
Protects from high discharge currents due to external shorts	<u>469</u> <u>449</u>	Surface mountable; wide range of current ratings available
Protects sensitive electronic components from voltage transients	<u>SMBJ</u>	600 W peak pulse power capability; fast response time (<1.0 ps)
ESD protection for data lines	MLA	Bidirectional clamping, low form factor; wide operational temperature range
Protects memory card from user-induced ESD event	<u>SP1006</u>	Industry smallest footprint available (0201); low leakage current
Optically isolated switch functions as a dual-purpose switch between chime and camera	<u>LCB710</u>	Normally closed switch; no EMI/RFI generation arc-free with no snubbing circuits with an ability to handle high pulse current
Protects memory card from user-induced ESD event	<u>SP1006</u>	Industry-smallest footprint available (0201); low leakage current
Protects the Wi-Fi chipset from user-induced ESD events	PGB10603 PGB10402	Ultra-low capacitance; compact form factor; low leakage current; fast response time

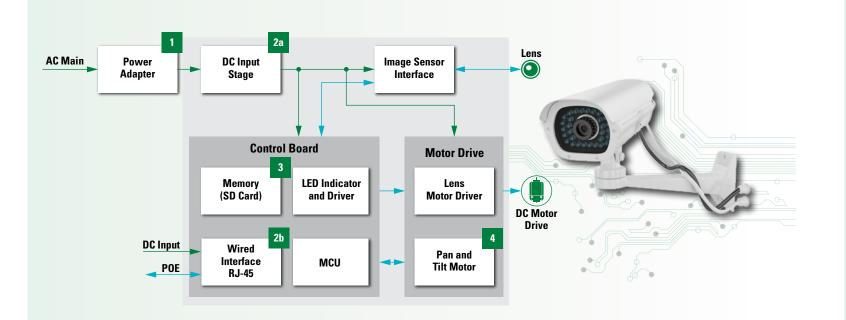


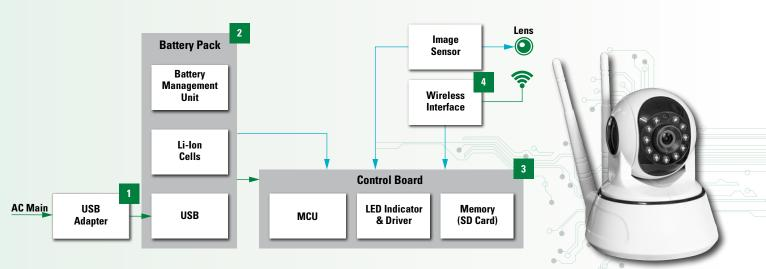
Outdoor Security Camera

At its heart, a security camera is an image sensor integrated with a processor and memory. It communicates with a central computer through Ethernet, sending video images and receiving commands. Often, the system includes the motor that drives a zoom lens and a second motor that drives the camera pan/tilt position. An AC-to-DC power adapter powers the motor drivers and the rest of the system.



Wireless security cameras are portable devices that transmit a video and audio signal through Wi-Fi or a radio band to a wireless receiver. The control board includes a microprocessor, driver, and often a memory card. The control board communicates with the camera image sensor and wireless interface. Usually the battery pack is powered by a USB power adapter.





Power — Signal —

	Technology	Function in Application	Product Series	Features
1	Fuse	Protects power stage from overcurrent events	<u>875</u> <u>807</u> , <u>373</u>	Third-party compliance (UL/IEC); low internal resistance; shock safe; vibration resistant
	MOV	Protects power unit from voltage transients and lightning	<u>C-III, LA</u> <u>UltraMOV</u>	High energy absorption capability - 40–530 J (2 ms)
	TVS Diode	Protects power unit from voltage transients	P <u>6KE</u> P6SMB	600 W peak pulse capability; glass passivated chip junction
2a	Fuse	Protects the power stage from overcurrent events	<u>461</u> , <u>449</u> picoSMD	Surface mountable; resettable option
Za	TVS Diode	Protects sensitive electronic parts in the power stage from voltage transients	5.0SMDJ	5000 W peak pulse capability
2b	Fuse, PPTC	Protects power stage from overcurrent events	<u>461</u> , <u>449</u> <u>picoSMD</u>	Surface mountable; resettable option
20	TVS Diode Array	Protects the sensitive electronic parts from voltage transients	<u>SRV05-4HTG</u> <u>SP0504SHTG</u>	Multiple rail-to-rail protections; low leakage current; low capacitance of 1 pF (TYP) per I/O
3	TVS Diode Array	Protects memory card from user-induced ESD event	<u>SP1006</u>	Industry's smallest footprint available (0201); low leakage current
4	Solid State Relay	Optically isolated switch to drive motor	<u>CPC1651</u>	Higher current rating; 1 A versus 0.5 A load current

Power ——	
Signal ——	

	Technology	Function in Application	Product Series	Features
	Fuse	Protects power stage from overcurrent events	<u>875</u> <u>807, 373</u>	Third-party compliance (UL/IEC); low internal resistance; shock safe; vibration resistant
1	MOV	Protects power unit from voltage transients and lightning	<u>C-III, LA</u> <u>UltraMOV</u>	High energy absorption capability: 40–530 J (2 ms)
I	TVS Diode	Protects power unit from voltage transients	<u>P6KE</u> <u>P6SMB</u>	600 W peak pulse capability; glass passivated chip junction
	Temperature Indicator	Protects USB-C plugs and receptacles from overheating	<u>setP</u> ™	Resettable; low resistance; compact design
	PPTC	Protects the power stage from overcurrent events	<u>0805L, Nano</u> <u>Pico</u>	Resettable; low resistance; compact design
2	MLV	ESD protection for data lines	MLA	Bidirectional clamping; low form factor; wide operational temperature range
	Temperature Indicator	Protects USB-C plugs and receptacles from overheating	<u>setP™</u>	Resettable; low resistance; compact design
3	TVS Diode Array	Protects memory card from user-induced ESD events	<u>SP1006</u>	Industry's smallest footprint available (0201); low leakage current
4	Polymer ESD Suppressor	Protects the Wi-Fi chipset from user-induced ESD events	PGB10603 PGB10402	Ultra-low capacitance; compact form factor; low leakage current; fast response time

©2020 Littelfuse, Inc.

Wireless Security Camera

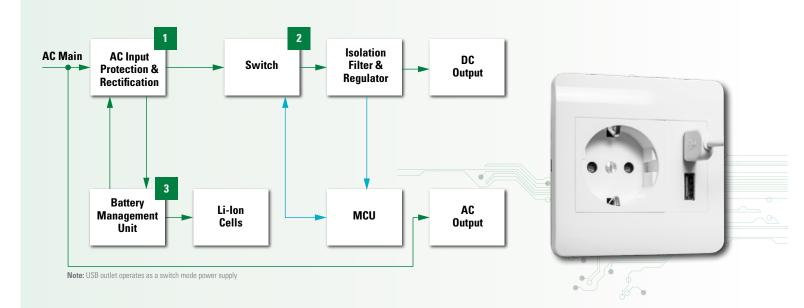


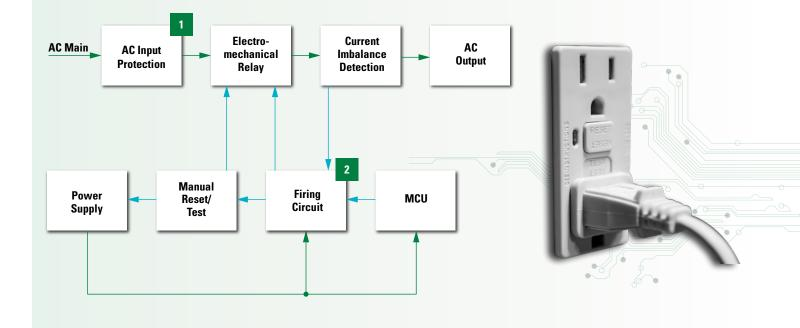
USB Outlet

A USB outlet is a combination of USB charging ports and traditional AC wall outlets. It functions as a switched-mode power supply, and therefore, its design is more complex than a traditional outlet. After AC power is rectified, it passes through a switch and microprocessor-controlled regulator before being made available at the USB port. Some USB outlets also offer battery backup.



GFCI/AFCI Receptacle A ground fault circuit interrupter and arc flash circuit interrupter (GFCI/AFCI) receptacle is a wall outlet that interrupts power when a suspected ground fault or arc is detected. AC power passes through a relay and current transformer (sensor) before arriving at the outlet. The sensor and relay communicate with a firing circuit, which is supported by a microprocessor, power supply, and manual reset button.





Power —— Signal ———

	Technology	Function in Application	Product Series	Features
1	Fuse	Protects input power stage and downstream components from faults due to overcurrent	<u>Nano</u> <u>Pico</u>	Third-party compliance UL/IEC, low internal resistance; shock safe; vibration resistant
	MOV	Protects power unit from voltage surges, such as lightning and transients	UltraMOV	High peak surge current rating up to10 kA; high operating temperature range up to 125° C
	TVS Diode	Protects sensitive electronic components from voltage transients	SMCJ	1500 W peak pulse capability; low, dynamic resistance; 0402 footprint
	Schottky Diode	Rectification and blocking in power supply units	MBR DST	Ultra-low forward voltage drop; high-frequency operation
2	Gate Driver	High side and low side gate driver for Power MOSFETs	<u>IX4340</u>	Capable of sourcing and sinking up to 5 A
	MOSFET	High switching speed in power supply units	X2 Class	Low R _{ds(on)} , dv/dt ruggedness
3	NTC	Temperature sensing	<u>UPS16673</u>	Tight tolerance; ultra thin; customizable

Power — Signal —

	Technology	Function in Application	Product Series	Features
1	Fuse	Protects input power stage and downstream components from faults due to overcurrent	<u>Nano</u> <u>Pico</u>	Third-party compliance UL/IEC; low internal resistance; shock safe; vibration resistant
	MOV	Protects power unit from voltage surges, such as lightning and transients	<u>UltraMOV</u>	High peak surge current rating up to10 kA; high operating temperature range up to 125° C
2	TVS Diode	Protects sensitive electronic components from voltage transients	SMCJ	1500 W peak pulse capability; low, dynamic resistance; 0402 footprint
	SCR	Triggers electro-mechanical relay to disengage electrical contacts during fault	<u>SJxx08xSx</u> / <u>SJxx08xx</u>	Up to 600 V capability; high surge capability up to 100 A

8



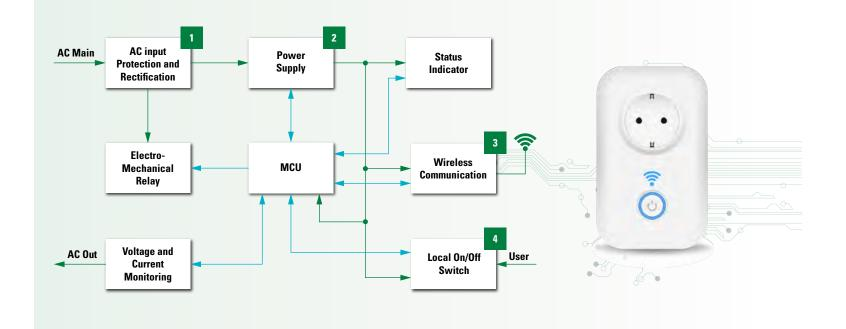
Intelligent Outlet

By communicating with a smart home network, an intelligent outlet allows users to turn power on and off devices plugged into the outlet using a smart phone. The heart of the outlet is a microprocessor with wireless communication. It is supported by AC power and rectification, a power supply, and electro-mechanical relay.



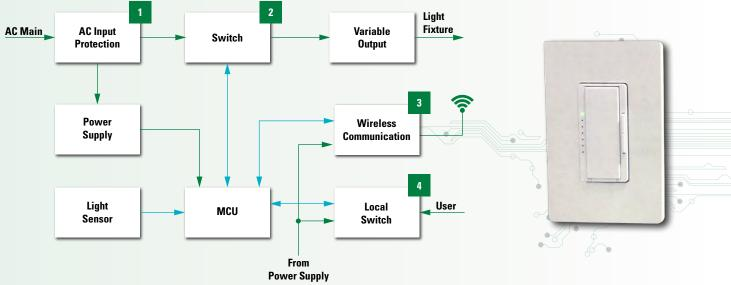
Electronic Dimmer

More complex than a rheostat-controlled light switch, an electronic dimmer controls light levels using a solid-state MOSFET. The MOSFET and associated processor require DC power from a power supply. Often, electronic dimmers are internet enabled. Signal lines connect the antenna, light sensor, and manual switch to the processor.



Power — Signal —

Technology Function in Application **Product Series** Features Protects input power stage and downstream <u>Nano</u> Third-party compliance UL/IEC; low internal Fuse components from faults due to overcurrent Pico resistance; shock safe; vibration resistant Protects power unit from voltage surges, such as High peak surge current rating up to10 kA; MOV lightning and transients high operating temperature range up to 125° C Protects sensitive electronic components from 1500 W peak pulse capability; TVS Diode <u>SMCJ</u> low, dynamic resistance; 0402 footprint voltage transients Ultra low forward voltage drop; Schottky Diode Rectification and blocking in power supply units high frequency operation Space-efficient 0201 form factor; Protects wireless chipsets from ESD induced TVS Diode Array by user third-party compliance; low capacitance 3 Protects wireless chipsets from ESD induced Fast response (<1 nS); low leakage current; Polymer ESD Suppressor PESD by user very low capacitance of 0.25 pF per I/O TVS Diode Array Protects IC from ESD induced by user 4 Low capacitance of 1.0 pF per I/O Polymer ESD



Power — Signal –

	Technology	Function in Application	Product Series	Features
	Fuse	Protects input power stage and downstream components from faults due to overcurrent	<u>Nano</u> <u>Pico</u>	Third party compliance UL/IEC; low internal resistance; shock safe; vibration resistant
1	MOV	Protects power supply from line voltage surges and meets regulatory requirements	<u>UltraM0V</u>	High peak surge current rating up to 10 kA; high operating temperature range up to 125° C
	TVS Diode	Protects sensitive electronic components from voltage transients	<u>SMCJ</u>	1500 W peak pulse capability; low, dynamic resistance; 0402 footprint
	Triac	AC switching for dimming light	<u>06008xH1LED</u>	UL 1557 recognized; full control of light output at low end of load conditions; high Tj (110° C)
2	Gate Driver	High-side and low-side gate driver for Power MOSFETs	<u>IX4340</u>	Capable of sourcing and sinking up to 5 A
2	MOSFET	Turns power supply units on and off	X2 Class	Low Rds _(on) , dv/dt ruggedness
	MOV	Protects power supply from line voltage surges and meets regulatory requirements	TMOV	Integrated thermal protection device; high peak surge current rating up to 10 kA
•	TVS Diode Array	Protects wireless chipsets from ESD induced by user	<u>SP3213</u>	Space-efficient 0201 form factor; third-party compliance; low capacitance
3	Polymer ESD Suppressor	Protects wireless chipsets from ESD induced by user	PESD	Fast response (<1 nS); low leakage current; very low capacitance of 0.25 pF per I/O
4	TVS Diode Array Polymer ESD	Protects IC from ESD induced by user	<u>SP3213</u> <u>PESD</u>	Low capacitance of 1.0 pF per I/O

10



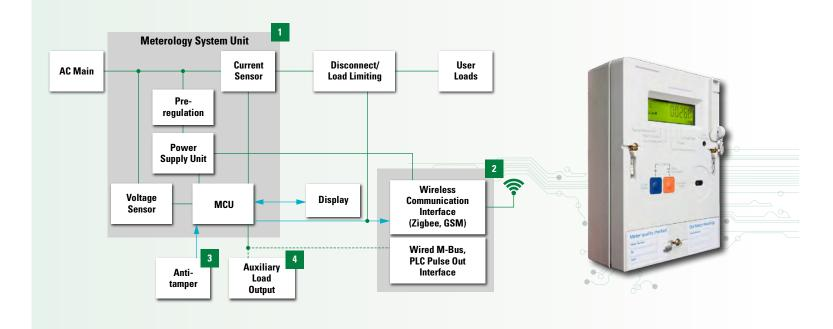
Electric Meter

Smart electric meters are key to advanced energy management. They send meter readings to the power utility through a wireless network similar to a mobile phone network. Their design follows their purpose: metrology unit, wireless interface, anti-tampering components, and an auxiliary load output for extensions into individual units in a building.



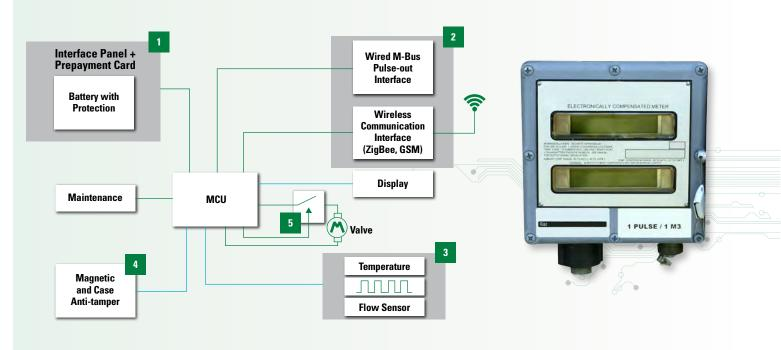
Gas and Water Meter

A smart gas meter or smart water meter sends readings to the utility via a wireless link. It is usually battery powered, so it must be designed for low power consumption. Temperature and flow sensors send signals to the microcontroller, which sends readings to the wireless interface. Other signal lines connect to anti-tamper components and a display. Some meters read payment cards and have a user interface panel.



Power — Signal —

	Technology	Function in Application	Product Series	Features
	MOV	Protects power unit from voltage transients and lightning	<u>UltraMOV, C-III, TMOV</u>	High energy absorption capability: 40–530 J (2 ms)
	Cartridge Fuse	Protects power stage from overcurrent events	<u>215, 514, 835</u>	Third-party compliance (UL/IEC); low internal resistance; shock safe
	TVS Diode	Protects electronic components from voltage transients	<u>SMAJ, SMBJ</u>	1500 W peak pulse capability
1	NTC	Protects power stage from high inrush current	ST, End-banded Chip	Unique design enables them to handle extremely high current and voltage levels
	MOSFET/SiC MOSFET	Provides high-frequency load switching	Polar™, X2 Class, LSICM0170E1000	Dynamic dv/dt rating; low $R_{\mbox{\tiny DS(ON)}}$ and Qg avalanche rated low package inductance
	PPTC	Protects power stage from overcurrent events	TRF600-150	Resettable overcurrent protection; fast time-to-trip resistance sorted and matched devices available
	MOSFET	Provides switching function in pre-regulation circuit for charging capacitor	X2 Class	Ultra-low on-resistance R _{DS(ON)} and gate charge Qg; dv/dt ruggedness; low package inductance
	TVS Diode Array	Protects wired communication interface from user-induced ESD events	<u>A0xx-02HTG</u> , <u>LC03-3.3</u>	Absorbs repetitive ESD strikes (+/- 30 kV contact and air discharge)
2	SIDACtor®	Protects sensitive electronic components from damage due to lightning surges	<u>SEP0xx</u>	Low insertion loss; log-linear capacitance; low clamping voltage
	Solid State Relay	Provides isolation of pulse-out signal between MCU and MBus	<u>PLA192, CPC1394,</u> <u>PLA193, PLA194</u>	Up to $3750 V_{\text{RMS}}$ input/output isolation; UL/IEC certified; low drive power
3	Reed Switch	Prevents magnetically induced tampering	MDSR-10	Hermetically sealed; magnetically operated contacts
	Solid State Relay	Provides isolation from MCU for pulse-out signal	PLA192, CPC1394, CPC1983YE, PLA193	Up to 3750 V_{RMS} input/output isolation; UL/IEC certified; low drive power
4	TVS, MOV	Protects auxiliary I/O from voltage transients due to overload	<u>SMCJ</u> , <u>SM7</u>	Excellent clamping-capability; low incremental surge resistance



Power —— Signal ——

	Technology	Function in Application	Product Series	Features
	Fuse PPTC	Protects power stage from overcurrent events	<u>Atex 259</u> / <u>304, 437</u> <u>Femto, Nano</u>	Resettable; third-party compliance (UL/IEC); low internal resistance
	TVS Diode	Protects sensitive electronic components from voltage transients	<u>SMBJ</u> , <u>SMCJ</u>	1500 W peak pulse capability; low and dynamic resistance; 0402 footprint
	TVS Diode Array	Protects wired communication interface from user induced ESD events	AQxx-02HTG	ESD: IEC 61000-4-2, ±30 kV contact, ±30 kV air; EFT: IEC 61000-4-4, 50 A (5/50 ns); low clamping voltage
2	SIDACtor®	Protects sensitive electronic component damage due to lightning surges	<u>SEP0xx</u>	Low insertion loss; log-linear capacitance; combined longitudinal and metallic protection
	Solid State Relay	Provides isolation of pulse-out signal between MCU and MBus	<u>PLA192, CPC1394</u> <u>PLA193, PLA194</u>	Up to 3750 V _{RMS} input/output isolation; UL/IEC certified; low drive power
2	NTC	Sensing temperature of gas or water in specific meters	MELF style, End-banded Chip, Thermistor assembly	Surface mountable; fast thermal response
3	Reed Switch	Sensing flow of gas or water in specific meters	MDSR-10	Hermetically sealed; magnetically operated contacts
4	Reed Switch	Prevents magnetically induced tampering	<u>59166</u> MDSM-4	Hermetically sealed; magnetically operated contacts
5	Solid State Relay	Provides isolation from MCU for pulse-out signal	<u>PLA192, CPC1394</u> CPC1983YE, PLA193, PLA194	Up to 3750 V _{RMS} input/output isolation; UL/IEC certified; low drive power

©2020 Littelfuse, Inc.

12



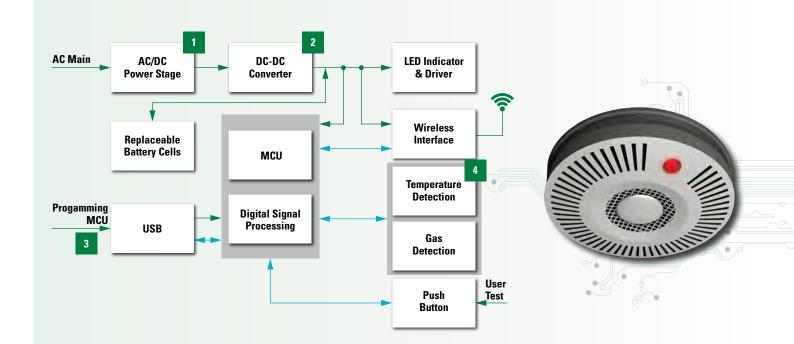
Fire and Smoke Alarm

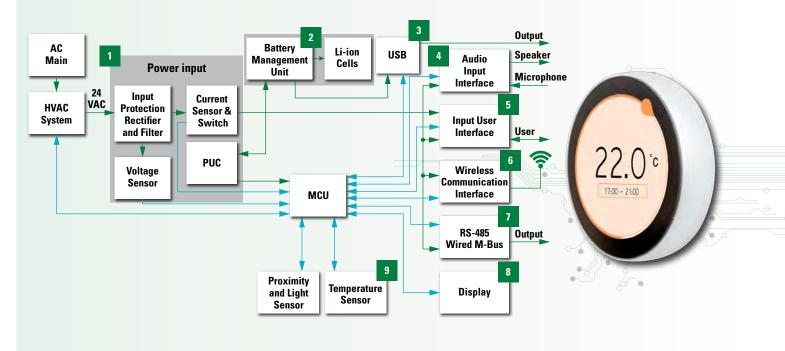
Smart fire and smoke alarms send a message to a mobile phone when they detect heat or smoke. Inside the alarm, signal lines link the MCU and digital signal processing to the wireless interface, temperature and gas detectors, test push button, and USB port (used for programming). Designs that receive power from AC mains rather than from batteries must convert the power to DC at the proper voltage.



Smart Thermostat

Smart thermostats are programmable thermostats that are internet capable, allowing remote control through Wi-Fi and smart phones. Additional functions in design include wireless communication (antenna) and an audio interface (speaker and microphone). Other function blocks include the temperature sensor, local user interface and display, processor, power input, and USB port.





Power — Signal —

	Technology	Function in Application	Product Series	Features
	Fuse	Protects power stage from overcurrent events	<u>875</u> <u>807</u> , <u>373</u>	Third-party compliance (UL/IEC); low internal resistance; shock safe; vibration resistant
1	MOV	Helps protect power unit from voltage surges and lightning events on AC line	<u>C-III</u> LA	Can meet wide-set surge withstand specifications: 40–530 J (2 mS)
	MOSFET	Main switching transistor in SMPS	X2 Class	Low Rds _{ioni} : low gate charge and dv/dt ruggedness
2	TVS Diode	Protects sensitive electronic components from voltage transients	<u>SMCJ</u>	1500 W peak pulse capability; low, dynamic resistance; 0402 footprint
3	PPTC	Protection against front-end short circuit and overload current conditions	<u>Nano</u> Pico	Ultra-low internal resistance; higher current holding in smallest SMD package
3	MLV	ESD protection for data lines	MLA	Bidirectional clamping; low form factor; wide operational temperature range
4	NTC	Temperature sensing	<u>KC</u>	High reliability; small form factor; fast thermal response

Power	
Signal	

	Technology	Function in Application	Product Series	Features
	Chip Fuse 24 VAC	Power unit protection from overcurrent	<u>437</u> , <u>468</u>	-55° C - 150° C operating temperature
	PPTC	Power unit protection from OC or OT	2920L, SMDC	Low profile
	TVS Diode	Power unit protection from voltage transients	SACB, SMAJ, SMF3.3	Excellent clamping capability
	Relay Driver	Latching relay driver	CPC1601, CPC1001	No EMI/RFI generation
	TVS Diode, MLV	Protects IC from transient voltage surge	MLA, SMF	Meets IEC global standards
2	PPTC	Protects thermostat from OT and OC	femto, Nano, Pico	Compact design with many options
	Strap PPTC	Rechargeable battery cell protection	<u>MXP</u> , <u>SL</u>	Installs directly on battery
2	TVS Array	USB - Protects ICs from ESD	<u>SESD</u> , <u>SPXX</u>	Low capacitance of 1.0 pF per I/O
3	PPTC	USB - Protects electronics from OC	<u>0402L, femto</u>	Compact design
4	TVS Array	Audio interface - Protects ICs from ESD	SACB, SMAJ, SMBJ	Excellent clamping capability
5	TVS Array	User interface - Protects ICs from ESD	PESD, SP3213-01UTG	Low capacitance of 1.0 pF per I/O
<u> </u>	TVS Array	Wireless interface - Protects ICs from ESD	SP3213-01UTG	Low capacitance of 1.0 pF per I/O
6	Polymer ESD	Wireless interface - Protects ICs from ESD	PESD	Low leakage current
7	TVS Array	RS-485 - Protects ICs from ESD	<u>SM712</u>	+12 V/-7 V Standoff
8	TVS Diode, MLV	Display - Protects ICs from ESD	MLA, PLED, SMF	Low capacitance of 1.0 pF per I/O
0	NTC Temperature sensing		<u>SM</u> , <u>D0-35</u>	Glass encapsulated thermistors
9		RB	Used in hybrid substrates and integrated circu	

©2020 Littelfuse, Inc.

14

www.anglia-live.com

15

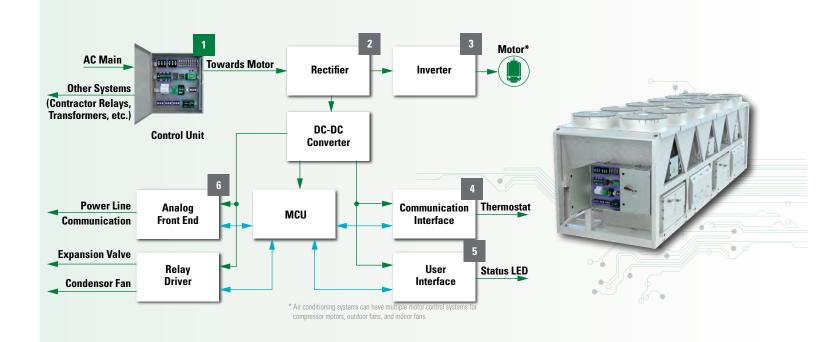


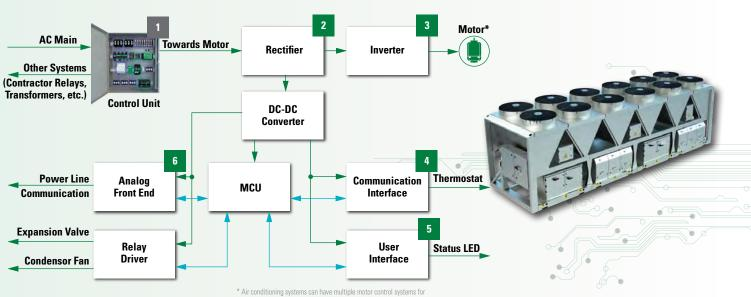
HVAC – Control Unit

Motor control systems control the heating and cooling of the HVAC unit by monitoring environmental temperatures and adjusting blower performance to reach desired temperatures. The control cabinet houses circuit protection devices that protect AC lines, control circuitry, power semiconductors, and compressor and blower motors.



HVAC – Drive System





compressor motors, outdoor fans, and indoor fans,

Power — Signal —

	Technology	Function in Application	Product Series	Features
2	Rectifier Module	Converts AC line voltage supplied to the drive to DC	MDD VUO	Package with DCB ceramic; very low forward voltage drop and low leakage current
	IGBT Module	Switching power supplies	MIXA MIXG	Rugged design with thin wafer technology; short-circuit rated for 10 µsec, low gate charge; low EMI and competitive low V _{cetatl}
3	TVS Diode	IGBT gate protection	<u>SMBJ</u> <u>SMCJ</u>	Critical for IGBT active clamping during an IGBT turn-off event and helps in operating an IGBT in a safe and active mode
	High-speed Fuse	Protects semiconductor devices in inverter	<u>OS</u> PSR	QS: 500–700 VAC, 450–700 VDC 35–800 A; PSR: 550–1300 VAC, 500–1000 VDC, 40–2000 A
	NTC	Semiconductor temperature measurement	USUR1000 SM	UL recognized with ring lug mounting; SM NTCs is in hermetically sealed MELF package suitable for operation up to 220° C
4	TVS Diode Array	Protects wireless chipsets from ESD induced by user	<u>SP3213</u>	Space-efficient 0201 form factor; third-party compliance; low capacitance
5	Polymer ESD Suppressor	Protects the Wi-Fi chipset from user-induced ESD events	PGB10603 PGB10402	Ultra-low capacitance; compact form factor; low leakage current; fast response time
6	TVS Diode	Overvoltage protection	<u>15KPA</u>	Excellent clamping capability; 15 kW peak pulse capability

Power — Signal —

	Technology	Function in Application	Product Series	Features
	UL Class Fuses	Protects HVAC system from overload and short circuits	<u>CCMR, KLDR,</u> <u>KLKR, KLKD, FLNR,</u> FLSR, JLLN, JLLS, JTD	Voltage range 0–600 V and current ratings from 0.1–1200 A
	Type 2 Surge Protection Devices	Protects from power fluctuations or surges	<u>SPD2</u>	20 kA nominal interrupting rating and 50 kA maximum interrupting rating
	SIDACtor® + MOV	Low clamp protection for AC power line	<u>Pxxx0FNL</u> Pxxx0ME + <u>UltraMOV</u>	Lower clamping voltage, lower leakage current (NA level)
1	TVS Diode	Protects power line from transient surges	High Voltage AK LTKAK	High-power TVS 8/20 μs rating from 1 to 20 kA in axial lead or SMT form factor
	Three-Phase Voltage Monitors	Protects compressors and blower motors	<u>460, 201A</u> 250A, <u>455</u>	Universal range from 190 to 480 VAC or 475 to 600 VAC and 50/60 Hz $$
	AC Current Transducers and Sensors	Used as an AC current-proof relay to indicate if a motor is operating	<u>TCSA20</u> , <u>LSRX-C</u> , <u>LSRX</u>	Monitors 0–20 A (TCSA20) Energizes the output contact whenever 4.5 A or greater is present (LSRX-C, LSRX)
	Time Delay Relays	Delays the blower from turning on or off after the demand has been met	<u>TMV, CT1, TRU1,</u> TS1, TH1, TDUH, TDUB	Universal AC/DC operating voltage; solid-state output and total encapsulation for protection against shock, vibration, and humidity
	Solid State Relay	Isolation switch	<u>CPC40055ST</u> <u>CPC1998J</u>	Blocking voltage up to 800 V and load current up to 20 A_{RMS} ; input-to-output isolation - 2500 V_{RMS}
	Reed Sensor	Provides open/close detection to protect from physical harm or equipment damage	<u>59140</u> <u>57140</u>	Application-specific customization available, wide range of sensitivity available

16

Note: Continued on next page www.anglia-live.com

HVAC systems have several functional sections. AC power is rectified to drive the DC motor. Control is provided through high-speed switching of the IBGT module. The system depends on communication between its subcomponents, including microcontroller, motor speed and temperature sensors, thermostat, relays, and user controls.



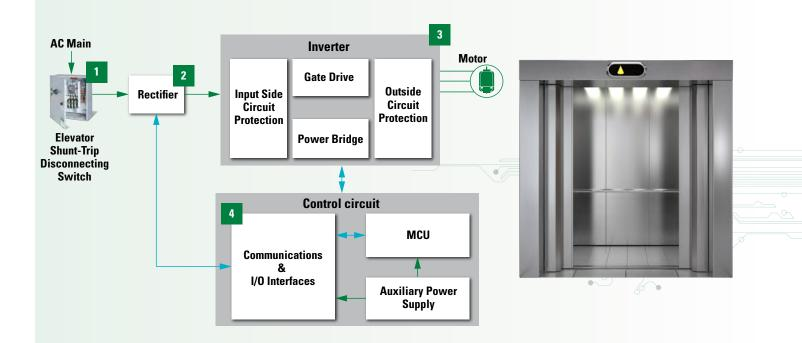
Elevator/Escalator Drive System

Elevator motor control systems provide precise vertical lift and speed measurement control for elevators, allowing them to stop level with the floor. By determining the position and speed of travel of the elevator, that information can be used to control and adjust the elevator's motor speed.



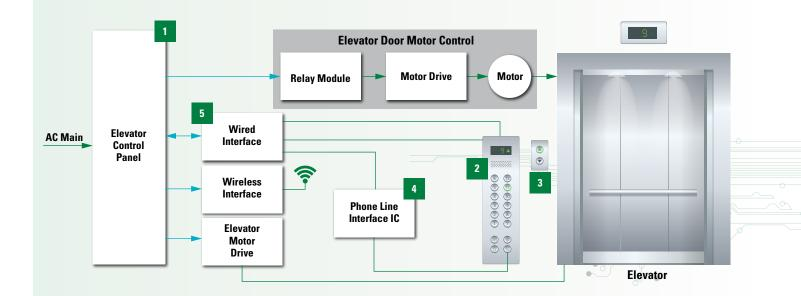
Elevator Cabin Solutions

Elevator access control systems determine the floors that a user can reach based on the door access control credentials. Once appropriate access is determined, users can control the elevator through the user interface to take them to the desired floor.



Power — Signal —

	Technology	Function in Application	Product Series	Features
1	Elevator Shunt-Trip Disconnecting Switch	Selective coordination and shunt-trip disconnecting means	LPS	UL-listed pre-engineered solutions; 200 kA SCCR; meets NEC 620.91 requirement for elevators and legally required standby systems
2	Rectifier Module	Converts AC line voltage supplied to the drive to DC	MDD VUO	Packaged with DCB ceramic; very low forward voltage drop and low leakage current
3	IGBT Module	Switching power supplies	MIXA MIXG	Rugged design with thin wafer technology; short-circuit rated for 10 µsec; low gate charge; low EMI and competitive low V _{cel(st)}
	High-speed Fuse and Micro-switch	Protects semi-conductor devices inside the inverter	<u>OS</u> <u>PSR</u>	Various current and voltage ratings
4	TVS Diode Array	Protects from ESD, EFT, and lightning-induced surges	<u>SP1004</u> <u>SP0402</u> , <u>SM712</u>	Ultra-low capacitance (0.2 pF); low clamping voltage; small form factor



Power —— Signal ——

	Technology	Function in Application	Product Series	Features
4	Reed Switch	Provides open and close control signal to the	<u>59145</u>	Magnetically operated proximity sensor; rated
1	Magnetic Actuator	electronic panel	<u>57145</u>	for high-temperature application up to 105° C; customer-defined sensitivity
2	Solid State Relay	Elevator load control	<u>CPC1510</u> <u>CPC1511</u>	Integrated current limit and thermal shutdown; blocking voltage up to 230 V and load current up to 450 mA
3	Solid State Relay	Isolation switch	<u>CPC40055ST</u> <u>CPC1998J</u>	Blocking voltage up to 800 V and load current up to 20 $A_{\text{RMS}};$ input-to-output isolation - 2500 V_{RMS}
4	Solid State Relay	Creates isolation barrier between low voltage equipment and high-voltage telephone networks	<u>CPC5622</u>	$3~kV_{\text{RMS}}$ line isolation; superior voice solution with low noise and excellent part-to-part gain accuracy; transmits power up to +10 dBm in to 600 Ω
5	TVS Diode Array	Protects from ESD, EFT, and lightning-induced surges	<u>SP1004</u> SP0402, SM712	Ultra-low capacitance (0.2 pF); low clamping voltage; small form factor

19

Intelligent Appliances



Intelligent appliances are now part of smart home automation. Refrigerators, coffee machines, robotic vacuum cleaners, air purifiers, robotic lawn mowers, smart lights, and blinds and many more belong to this category. Littelfuse offers solutions for a wide variety of circuit protection, power semiconductor, and sensing products for these applications. Scan or click to download detailed presentations about these applications below.



Resources & Support

Additional Resources



Circuit Protection Products Selection Guide This guide provides a summary of key circuit protection consideration factors. descriptions of the technologies Littelfuse offers, and product selection tables. It is designed to help you quickly find a protection

combination of IXYS: A LittelfuseTechnology. It offers a comprehensive portfolio of advanced power semiconductor technologies, including silicon and wide bandgap solutions in discrete


This catalog includes a comprehensive line of motor and pump protection relays, arc-flash relays, ground fault relays, feeder protection, pump controllers, time delay relays, flashers and tower lighting, and more to minimize electrical safety hazards, limit equipment damage, improve productivity, and safeguard personnel from injury due to electrical faults.



IGBT

©2020 Littelfuse, Inc.

www.anglia-live.com



Visit Technical Resources at Littelfuse.com

Technical information is only a click away. The Littelfuse Technical Resources page contains datasheets, product manuals, white papers, application guides, demos, on-line design tools, and more.

An Extension of Your Team

Littelfuse engineers are a phone call away to help identify potential issues and provide product recommendations to solve problems.

For general inquiries and information:

Littelfuse, Inc. 8755 West Higgins Road, Suite 500 Chicago, IL 60631, USA +1 773 628 1000 Littelfuse.com

For product purchase and support: Littelfuse.com/ContactUs

For lab services: Littelfuse.com/Services


For product information: Littelfuse.com/Products

Application and Field Support

Our experienced product and application engineers work step by step with customers from design to installation to determine the best solution. Contact us today: Littelfuse.com/contactus.aspx

©2020 Littelfuse, Inc. Information furnished is believed to be accurate and reliable. However, users should independently evaluate the suitability of and test each product selected for their own applications. Littelfuse products are not designed for, and may not be used in, all applications. Read complete Disclaimer Notice at https://www.littelfuse.com/legal/disclaimers/product-disclaimer.aspx

PolySwitch®, PulseGuard® and SIDACTor® are registered trademarks of Littelfuse, Inc.



LOCAL RESOURCES FOR A GLOBAL MARKET





Littelfuse products are certified to many standards around the world. To check certifications on specific products, please refer to the product datasheet on Littelfuse.com.





anglia

www.anglia-live.com